IMPLEMENT IT IN YOUR LIBRARY!

- These programs have helped us tremendously in elevating our programming statistics
- It is a great way to engage patrons who come in quickly after hockey practice or kids who never come to regular scheduled programming
- These activities provide an excellent way for patrons to orient themselves with the Library and discover something new!
- Creates a positive and fun/entertaining experience for the kids and they start coming into the library with the specific purpose of doing a self-directed program!
- Pinterest and blogs like Jbrary and Ontarian Librarian are great resources or for inspiration!
- If you would like any of the templates, feel free to contact me!

SELF-DIRECTED PROGRAMMING:

ENGAGING CHILDREN OUTSIDE OF SCHEDULED PROGRAMS



Rebecca Robinson, B.A. (Hons), MLIS Librarian I King Township Public Library 905-833-5101 ext. 111 r robinson@kinglibrary.ca



A USER'S GUIDE ON HOW TO IMPLEMENT SELF-DIRECTED PROGRAMS & EXAMPLES TO HELP YOU GET STARTED!

KING TOWNSHIP PUBLIC

TRADITIONAL SCAVENGER HUNTS (Jr. & Sr.)

• This acts as a great introductory activity for new families so that they can get to know their library better, as well as creating parent-child bonding


GUIDELII

S

• They get a marker and a laminated sheet with pictures of library staples such as the LEGO table, washrooms etc.

Supplies Needed:

- Sheets
- Markers
- Clues (Sr. only)
- Ballots
- Ballot Box



a great tivity for new they can get to ry better, as parent-child marker and a t with pictures s such as the shrooms etc.

{{ ∎

≻ N

X O O

> > 3 ×

، الج

ο α ν ⊢

* X + > %

ZZO4

& ● X &

- - - - -

* @ \$ 8

ш ш о т

●≫⊗⊲

4 m u a



There's anoth

we completed lask for a ballot at the Circulation Des

LIBRARY

Look for these items in the library and check

them off when you find them

noleted, ask for a ballot at the Circulation Des

G

LINES

HUNT

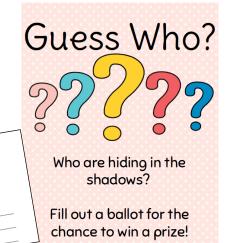
- Based on the clues on the sheets, patrons are led to an area of the library where they see a symbol
- They have to translate the symbol into a letter
- Once the secret code has been solved, participant shows Library Staff and receives a ballot
- It is a more time consuming activity so it is best used for class visits or could be incorporated as part of a larger program!





Supplies Needed:

- Display area
- Silhouettes of characters
- Poster
- Ballot Box
- Ballots



- Interactive wall display
- Participants guess the characters on the display and fill out a ballot

Guess Who

NAME

DHON

AGE

IBRAR

- Strategically put up some books featuring the characters in the Library as gentle hints
- Make ballots available for kids to fill out
- Use the paper size 11 x 17 as your guide otherwise the characters will be difficult to see from far away
- We usually do a mix of Picture Book characters and Junior Chapter Book characters so that it is fair to both really little ones and the elementary school aged children

Inspiration:

Lindsey Krabbenhoft (2017). *Guess who book character silhouette display*. Retrieved from https://jbrary.com/guess-who-character-silhouette-display/

1000 BOOKS BEFORE KINDERGARTEN

Supplies Needed:

- Prizes (dependent on budget)
- Log book
- Wall display
- Registration form
- Posters



1000 Books Before Kindergarten ® is a registered trademark of the 1000 Books Foundation, used with permission.



Example of Wall Display

- The goal of the program is for children to have read 1000 books by the December of the year that he/she enters kindergarten
- When the child registers for the program they receive a registration package which includes a brochure containing more information about the program, a logbook and a suggested reading guide
- After every 25 books, patrons can come in to receive a sticker, for 100, 200, 300, 400, 500, 600, 700, 800, 900 and 1000 books read there are specific prizes
- We also had a wall display with their name to denote which milestone they have achieved

For more information:

GUIDELINES

- 1000 Books Before Kindergarten Organization (n.d.). How it works. Retrieved from https://1000booksbeforekindergarten.org/1000-books-before-kindergartenprogram/
- King Township Public Library. (2019). 1000 Books before kindergarten. Retrieved from http://www.kinglibrary.ca/Pages/pageKids1000books.php

HIDE & SEEK

Supplies Needed:

- Ballots
- **Ballot Box**
- Poster •
- A specified number of character cut-outs

HIDE AND SEEK

Pete the Cat is playing Hide and Seek! Look for Pete and see how

many you can find! Once you think you've found them all fill out a ballot to let us know how many there are and you could win a prize!

Tip: Try taking photos of all the hidden locations so frontline staff know plus it's easier to take down!

- Choose a character from a popular children's book series (Pete the Cat, the Mouse from If You Give a Mouse a Cookie, the Grinch, Llama Llama etc).
- Print off character (usually about 2.70-3" tall), the number of times desired (usually I try to do an odd number just to throw them off-like 9, 11 or 14)

Age: .

How many Petes did you find?

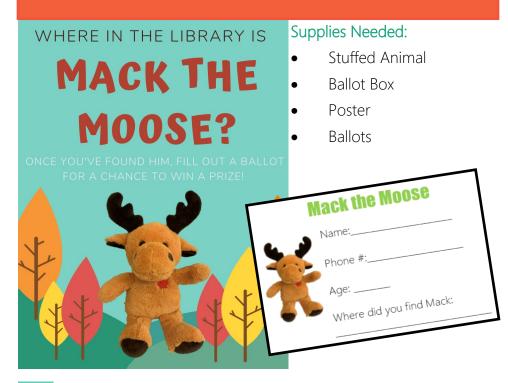
- Participants wander around the Library seeing how many • they can find (we put some in easier and harder spots)
- Affixed with Scotch tape to shelves and other parts of the library
- Once participants think that they have found all of them, they fill out a ballot with their final count

Inspiration:

Ms. Anna. (2011). On display - Dr. Seuss and the seussical musical. Retrieved from http://www.futurelibrariansuperhero.com/2011/10/on-display-dr-seuss-andseussical html

000

WHERE IN THE LIBRARY IS MACK THE MOOSE?



- Hide Mack the Moose (stuffed toy moose) in a location in the library
- Kids have to walk around the Library to find him

GUIDELINES

- When they do, they fill out a ballot with their name, age, phone number and where they found him!
- Normally he's out for 1 week and then put away, but we have done a month-long program where he switches spots each week
- Mack is brought out for Summer Reading Club, Canadian Library Month, Winter Break and March Break!

I SPY WITH MY FROZEN EYE!

I Spy with My **FROZEN** Eye!

Supplies Needed:

- Sheet (optional: laminated)
- Cut out characters with letters
- Ballot Box
- Ballots
- Writing Utensils



- The objective is to find all the characters with their associated letters so that the secret code is revealed (Winter Wishes) this would be really easy to change up the theme (Despicable Me, Toy Story, Zootopia etc.)
- Children mark the found letters on their sheet
- The characters are hidden all throughout the Children's Department, it's a great way to get kids looking in all parts of the Library, and to let them discover something new!
- Once completed, the children show Library Staff the completed sheet and they receive a ballot for a chance to win a prize
- We laminate our sheets and put out Washable Markers so that they can be reused and easily cleaned!

Inspiration:

Lisa Shaia. (2014). Frozen scavenger hunt. Retrieved from

https://thriveafterthree.com/2014/07/18/frozen-scavenger-hunt/